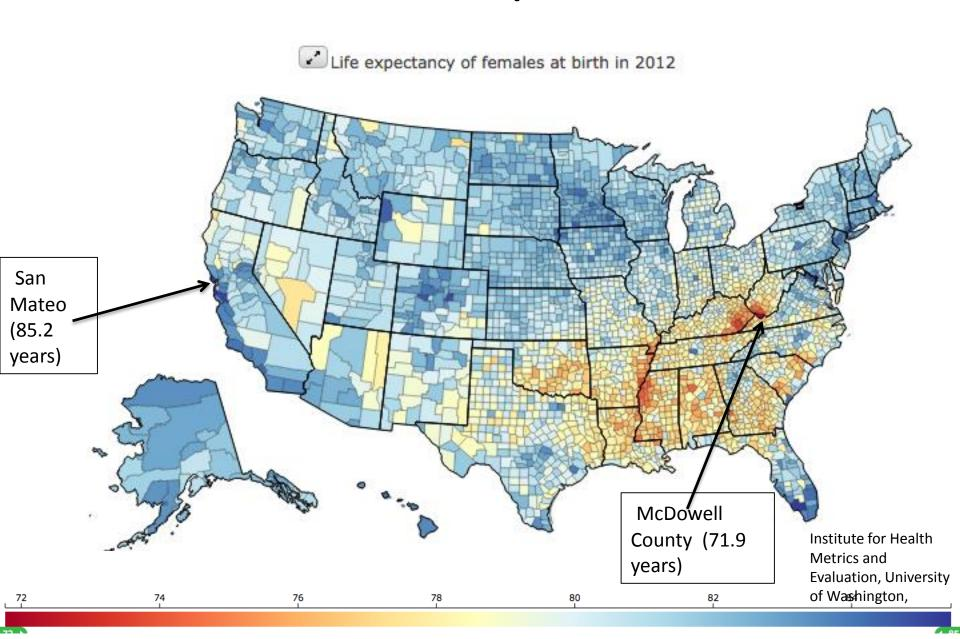
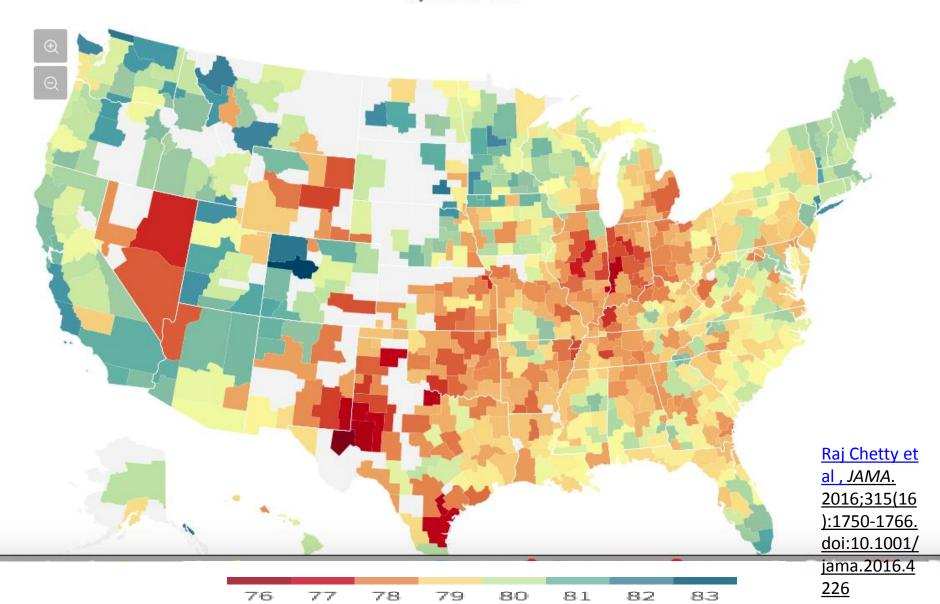
Place Matters for Population Health



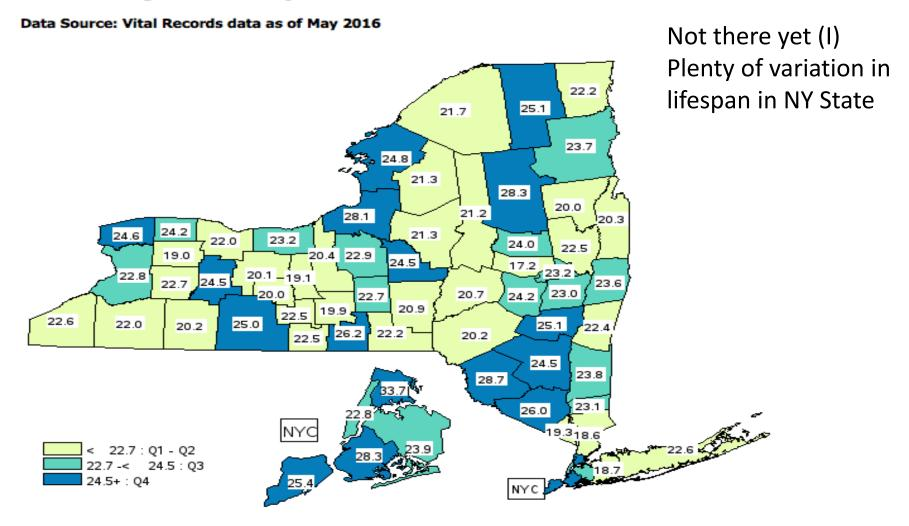
Public Policies Make a Difference

Life expectancy of 40-year-olds with household incomes **below \$28,000**, adjusted for race*



Percentage of premature deaths (before age 65 years), 2014

Prevention Agenda 2018 Objective: 21.8



Notes

See technical notes for information about the indicators and data sources.

a: The Prevention Agenda 2013-2017 has been extended to 2018 to align and coordinate timelines with a coordinate timelines.

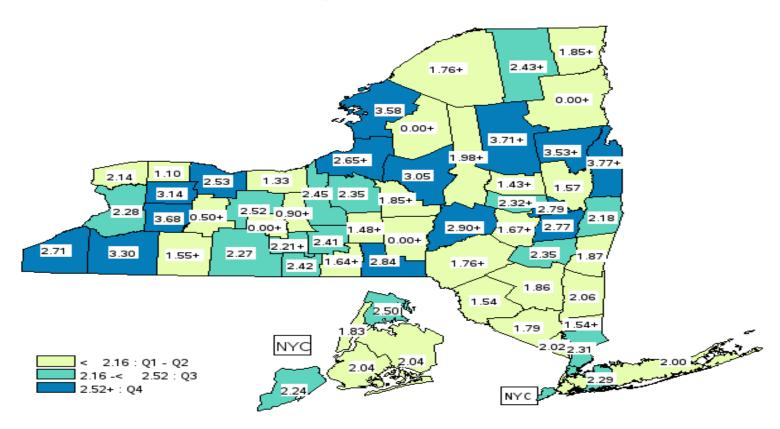
s: Data do not meet reporting criteria.

^{*} Fewer than 10 events in the numerator, therefore the percentage is unstable.

Not There Yet II: Racial Disparities Persist Ratio of Premature (under age 65) Deaths (African American to White)

Prevention Agenda 2018 Objective: 1.87

Data Source: Vital Records data as of May 2016



Notes

- a: The Prevention Agenda 2013-2017 has been extended to 2018 to align and coordinate timelines with other
- s: Data do not meet reporting criteria.
- Fewer than 10 events in the numerator, therefore the percentage is unstable.
- + Fewer than 10 events in at least one of the numerators of the percentages, therefore the ratio is unstable. See technical notes for information about the indicators and data sources.